Product data sheet

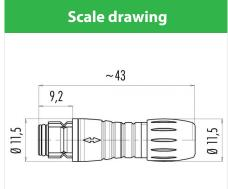
Subminiature connectors

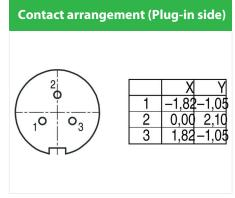


Product description Snap-In IP67 female cable connector, Contacts: 3, 3.0 - 5.0 mm, shielding is not possible, solder, IP67

Area Snap-In IP67 series 620 Order number 99 9206 050 03







You can find the component part drawing on the next page.

Technical data

General values

Connector design
Connector locking system
Termination
Wire gauge (mm)
Wire gauge (AWG)
Cable outlet
Upper limit temperature
Lower limit temperature
Customs tariff number
Packaging Unit

female cable connector snap solder max. 0.25 mm² max. 24 3.0 - 5.0 mm 85 °C - 25 °C 85369010 100

Electrical values

Rated current (40 °C) 3 A Rated voltage 125 V Rated impulse voltage 1500 V Pollution degree 2 Overvoltage category П Insulating material group $\geq 10^{10} \, \Omega$ Insulation resistance EMC compliance shielding is not possible Degree of protection Mechanical operation > 500 Mating cycles

Material

Contact material CuSn (bronze)
Contact plating Au (gold)
Contact body material PA (UL94 HB)
Housing material PA
REACH SVHC CAS 7439-92-1 (Lead)

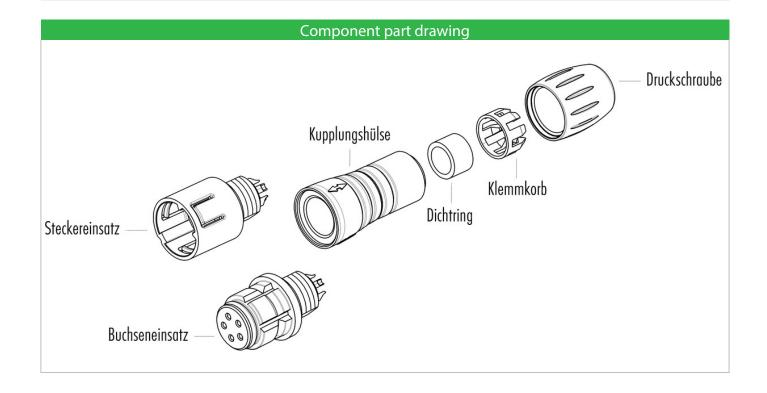
Product data sheet

Subminiature connectors



Product description Snap-In IP67 female cable connector, Contacts: 3, 3.0 - 5.0 mm, shielding is not possible, solder, IP67

Area **Snap-In IP67 series 620** Order number **99 9206 050 03**



Product data sheet

Subminiature connectors



Product description Snap-In IP67 female cable connector, Contacts: 3, 3.0 - 5.0 mm, shielding is not possible, solder, IP67

Area Snap-In IP67 series 620 Order number 99 9206 050 03

Security notices

The connector must not be connected or separated under load. Non-observance and incorrect use can result in personal injury.

The connectors are designed for use in plant, control system and electrical equipment. The end user is responsible for checking whether the connectors are suitable for use in other applications.

To prevent the connector being opened unintentionally when used in electrical circuits containing hazardous life parts, the thread between the housing and the connector head must be secured using a suitable cyanoacrylate adhesive. This does not apply to connectors used in SELV and PELV circuits according to IEC 61140 (EN 61140, VDE 0140-1)

Connectors used in electrical circuits containing hazardous life parts must only be assembled and used by or under the supervision of persons with the requisite electrotechnical training, taking the applicable regulations and standards into account.

Connectors with degree of protection IP 67 and IP 68 are not suitable for use under water. When used outdoors, the connectors must be separately protected against corrosion. For further information about IP degrees of protection refer to 'Technical support' in the Download Centre.